









# Procedure guide **SportNroll**

2021-2022

4545, avenue Pierre-De-Coubertin, Montréal (Québec) H1V 0B2

T 514 252-3073 • F 514 252-3170

patinage@patinage.qc.ca


WWW.PATINAGE.QC.CA

### **SPORTNROLL PROCEDDURES GUIDE**

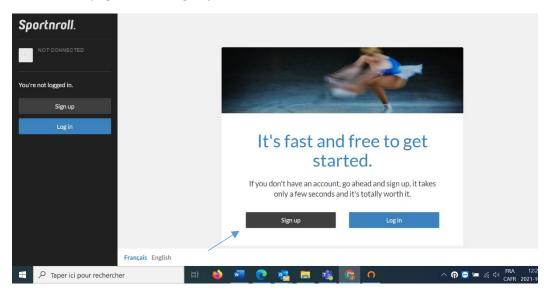
## How to create a new account

Link to connect to Sportnroll: https://www.sportnroll.com

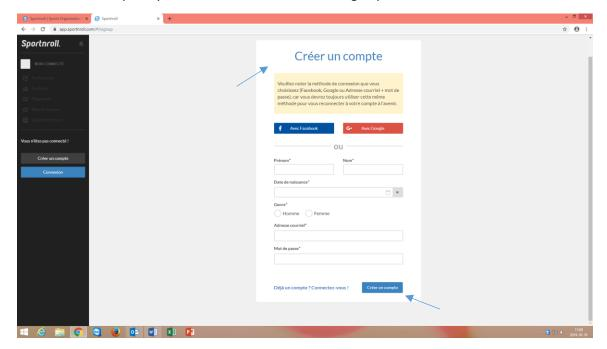
Once on hompage, click on «MY ACCOUNT».



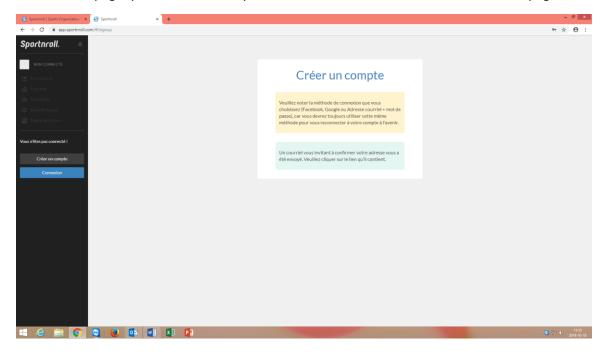
Once on this page, select «Sign up».



You can now complete your information and click on «sign up»

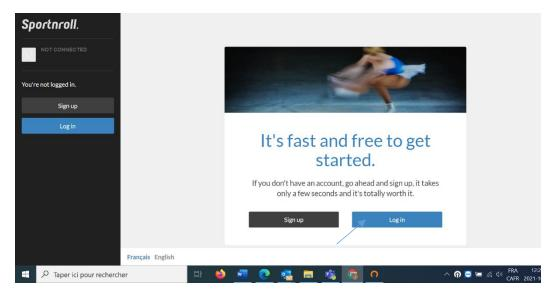


Once on this page, you need to check your email and confirm then return to the main page.

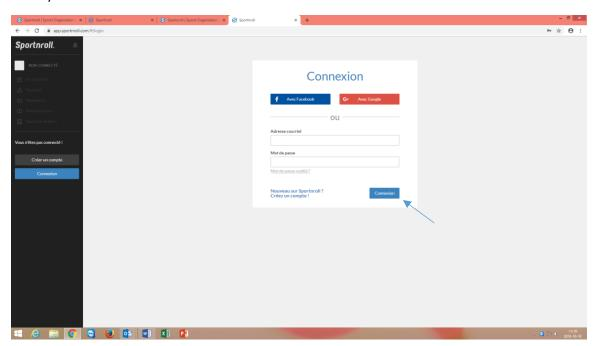


# If you already have a Sportnroll account

## Click on «Log in»

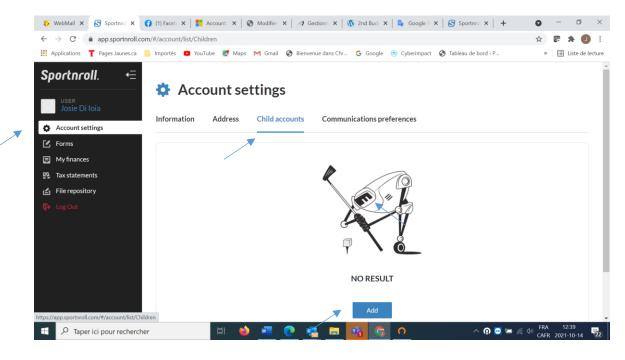


Enter your information and click on «Submit» to continue.

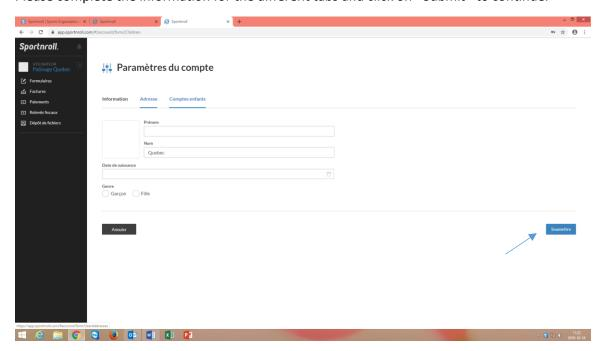


### Procedure to create an account for your child

Once on this page, click on «Account setting» on the black tab on the left of your screen. Then select «Child accounts» to add an account for your child you simply need to click on «add» then continue.

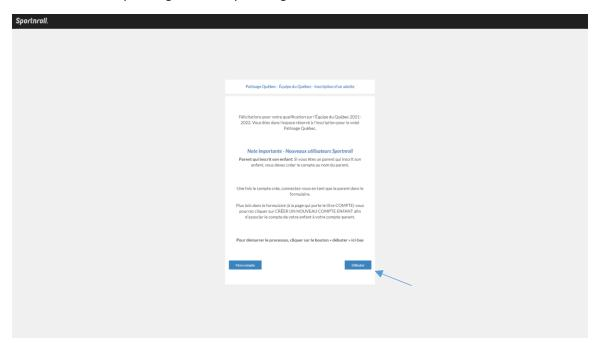


Please complete the information for the different tabs and click on «Submit» to continue.

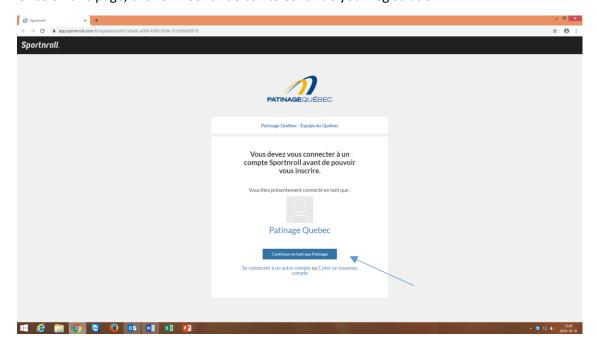


## **Procedure for the registration Form**

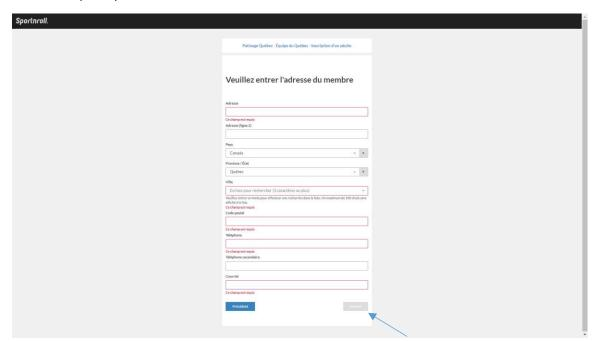
You can now start your registration by clicking on «Start».



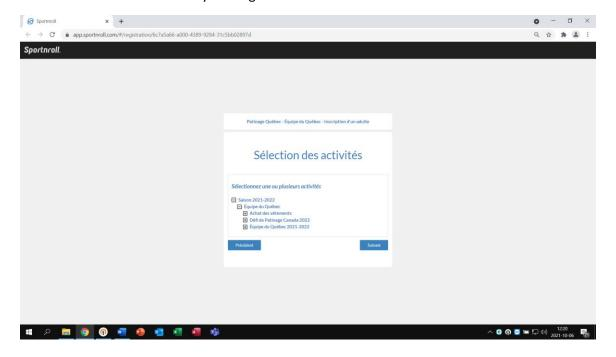
Once on this page, click on «Continue as» to continue your registration.



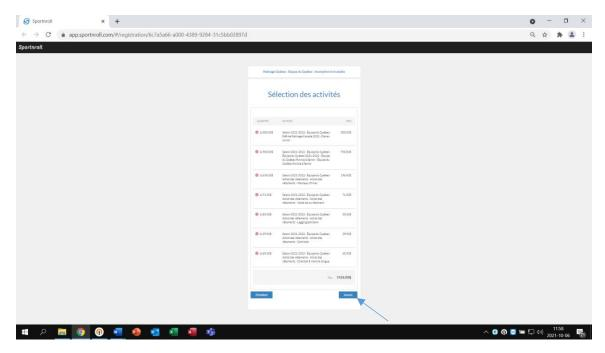
Please complete your information and select «Next» to continue.



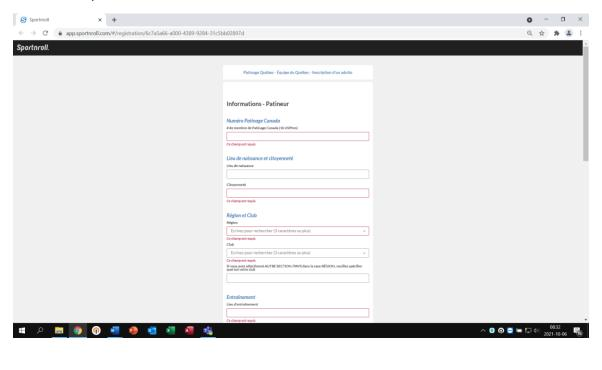
Select the different activities by clicking on the «+» and then «Next» to continue.

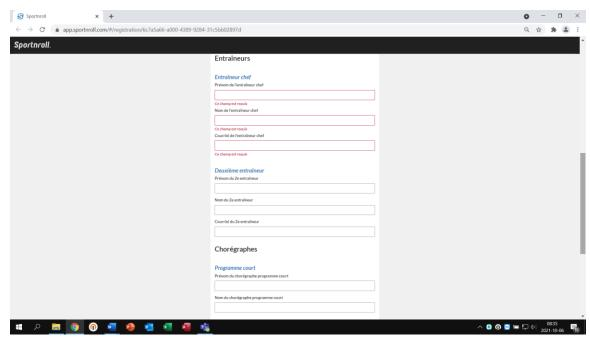


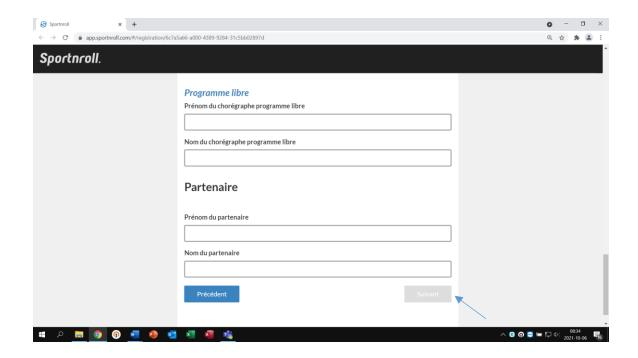
You will now be able to see the details of your purchases for the different activities. Please click on «Next» to continue.



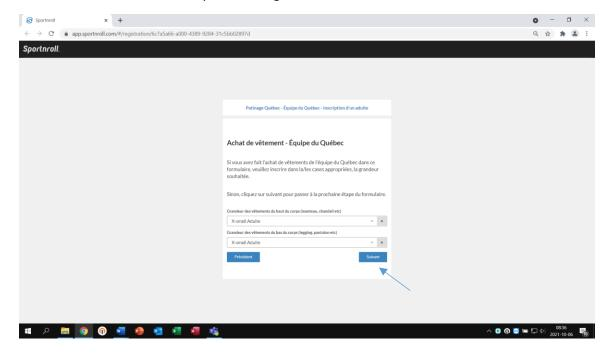
Please enter your information and click on «Next» to continue.



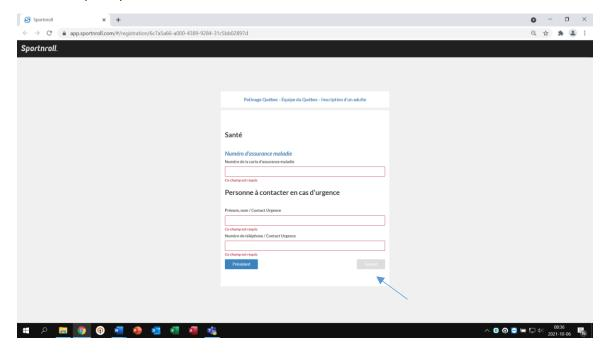




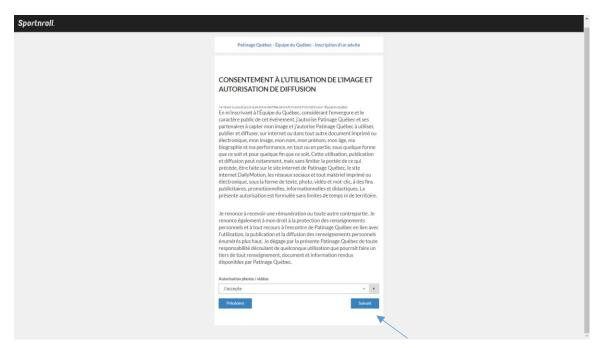
You need to select the size for your clothing. Click on «Next» to continue.



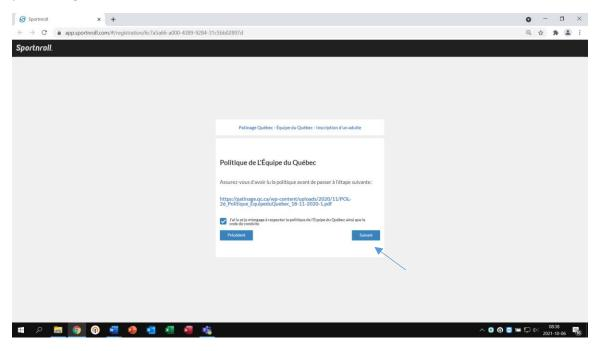
Please complete your information and click on «Next» to continue.



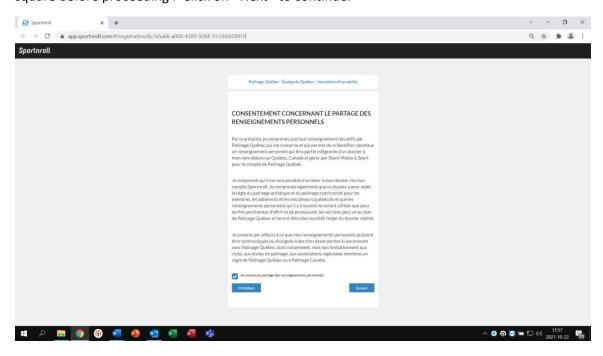
It is important to read and accept the release permission to continue. Once finished click on «Next».



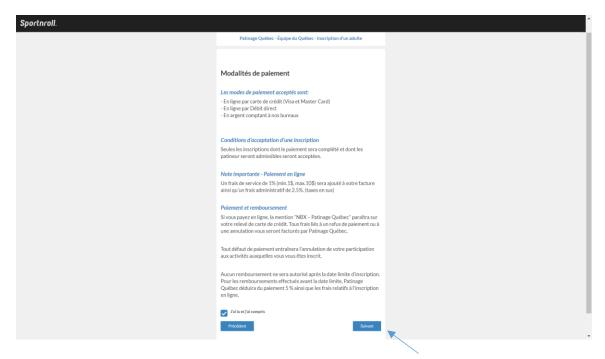
You must read and accept the «Team Québec Policy» by checking the small square before proceeding. Click on «Next» to continue.



You must read and accept the consent to share personal information by checking the small square before proceeding . Click on «Next» to continue.



You must read and accept the payment terms by checking the small square before proceeding. Click on «Next» to continue.



It will now be possible to see the « Summary » of your registration. Take time to validate the information and complete the registration. Once it's done, you will be able to see this picture which will confirm that everything is complete. You will only need to pay your invoice online by clicking on « Pay this invoice online ».



Congratulations!